

The Week in Review | Week 03

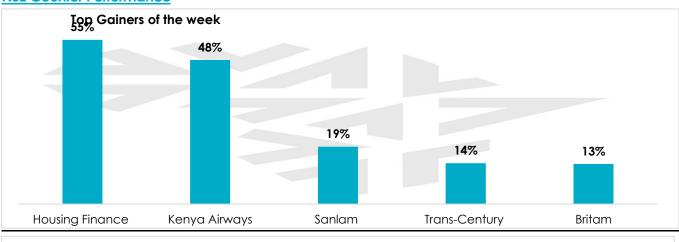
EQUITIES

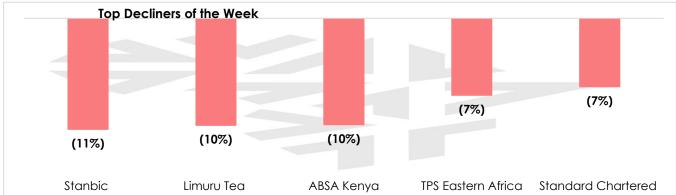
Local Market Performance

| WEEKLY MARKET DATA | | | | | | |
|---------------------------------|----------|----------|----------|--|--|--|
| VARIABLES | Week 3 | Week 2 | W/W% | | | |
| NASI | 130.79 | 129.64 | 0.89% | | | |
| NSE-10 | 1,330.92 | 1,338.17 | (0.54%) | | | |
| NSE-20 | 2,146.86 | 2,145.27 | 0.07% | | | |
| NSE-25 | 3,470.62 | 3,511.33 | (1.16%) | | | |
| Weekly Shares Traded (Mn) | 130.90 | 47.71 | 174.39% | | | |
| Weekly Equity Turnover (KES Mn) | 1,833.76 | 548.50 | 234.32% | | | |
| Market Cap (KES Bn) | 2,054.51 | 1,984.96 | 3.50% | | | |
| Foreign Participation | 49% | 22% | 27.00% | | | |
| Foreign Inflow (Outflow) KES Mn | 85.56 | 694.95 | (87.69%) | | | |

Source: NSE, NCBA IB Research

NSE Counter Performance





Source: NSE, NCBA IB Research



Regional Markets Performance

| Regional Indices | | | | |
|------------------|--------------|--------------|--|--|
| VARIABLES | <u>w/w %</u> | <u>YTD %</u> | | |
| Kenya | 0.9% | 4.3% | | |
| Uganda | 2.1% | 12.2% | | |
| Tanzania | 0.3% | 1.7% | | |
| Rwanda | (2.2%) | (2.0%) | | |
| Nigeria | (2.9%) | (0.8%) | | |
| Ghana | 3.1% | 3.4% | | |
| Egypt | 2.0% | 0.3% | | |
| South Africa | 1.5% | 0.3% | | |

Source: Bloomberg, NSE, NCBA IB Research

Global Benchmark Indices performance

| Global benchmark indices | | | | |
|--------------------------------|--------------|--------------|--|--|
| VARIABLES | <u>w/w %</u> | <u>YTD %</u> | | |
| S&P 500 | 3% | 2% | | |
| MSCI World | 2% | 1% | | |
| Dow Jones Global Index | 2% | 0% | | |
| MSCI Europe | 0% | 1% | | |
| MSCI Asia | 0% | (2%) | | |
| MSCI Emerging markets | 1% | (0%) | | |
| MSCI Frontier Emerging markets | 2% | 3% | | |

Source: Bloomberg, NSE, NCBA IB Research

Upcoming Dividend payments

| Corporate Actions | Dividend | Book Closure | Payment |
|------------------------|----------|--------------|-----------|
| Kenya Power & Lighting | KES 0.70 | 2-Dec-24 | 31-Jan-25 |
| EA Portland | KES 1.00 | 31-Dec-24 | 28-Feb-25 |
| KenGen | KES 0.65 | 29-Nov-24 | 13-Feb-25 |

Source: NSE, NCBA IB Research



FIXED INCOME Primary Market

Treasury bill results

Treasury bills were undersubscribed (82.33% subscription rate) during the week with majority of the bids geared towards the 364-day paper. The government accepted a total of **KES 18.85Bn** (95.40% acceptance rate) at indicatively lower rates.

| Subscription | Amount offered KES Bn | Bids received week 3 | Bids received week 2 |
|--------------|-----------------------|----------------------|----------------------|
| 91 day | 4.00 | 3.38 | 13.32 |
| 182 day | 10.00 | 5.45 | 9.71 |
| 364 day | 10.00 | 10.93 | 10.11 |
| Total | 24.00 | 19.76 | 33.14 |

| Prevailing rates | Week 03 | Week 02 | W/W change (bps) |
|------------------|---------|---------|------------------|
| 91 Day | 9.56% | 9.59% | (2.88) |
| 182 Day | 10.03% | 10.03% | 0.46 |
| 364 Day | 11.30% | 11.33% | (2.98) |

Source: CBK, NCBA IB Research

Secondary Market

In the secondary bonds market, total turnover increased to **KES 47Bn** from KES 30.58Bn traded in the previous week.

Most traded bonds:

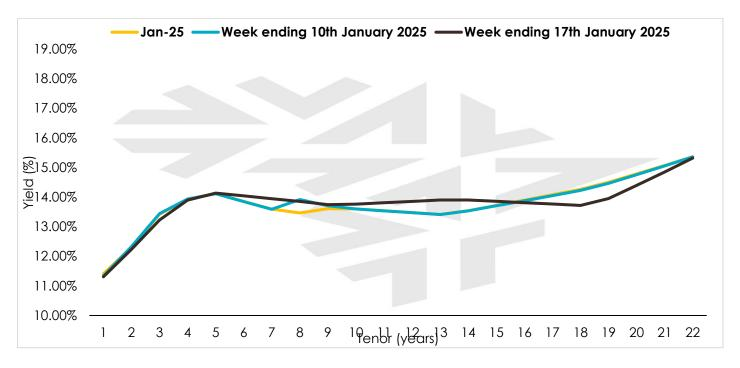
| Bond Identifier | Years to Maturity | Coupon | Average Yield | Total Value (KES Mn) |
|--------------------------------|-------------------|--------|---------------|----------------------|
| FXD 1/2023/5Yr | 3.48 | 16.84% | 13.81% | 13,240.10 |
| FXD 1/2022/3Yr | 0.21 | 11.77% | 10.84% | 9,750.00 |
| IFB1/2023/17Yr (Re- opened) | 15.14 | 14.40% | 13.69% | 4,373.15 |
| IFB1/2024/8.5Yr | 7.58 | 18.46% | 13.80% | 3,763.65 |
| FXD3/2019/10Yr | 4.56 | 11.49% | 14.23% | 3,500.50 |

Source: NSE, NCBA IB Research



Government Securities Yield Curve

The yield on government securities has continued to decline, with this trend expected to persist, albeit at a slower pace as the Central Bank maintains its ongoing monetary easing measures.



Source: NSE, NCBA IB Research

Kenya International Debt Yield Curves:

The yields on Kenyan Eurobonds recorded mixed performance during the week with **KENINT 48** recording the highest decline.

| Eurobond | Tenor (Years) | Amount (USD Mn) | Coupon Rate (%) | Current Yield (%) | Previous Yield (%) | Change (Bps) |
|-----------|---------------|--------------------|--------------------|----------------------|-----------------------|--------------|
| KENINT 27 | 2 | 900 | 7.00% | 8.22% | 8.30% | (8.40) |
| KENINT 28 | 3 | 1,000 | 7.25% | 8.79% | 8.78% | 1.00 |
| KENINT 31 | 6 | 1,500 | 9.75% | 9.81% | 9.78% | 3.40 |
| KENINT 32 | 7 | 1,200 | 8.00% | 9.78% | 9.75% | 3.30 |
| KENINT 34 | 9 | 1,000 | 6.30% | 9.83% | 9.77% | 5.90 |
| KENINT 48 | 23 | 1,000 | 8.25% | 10.09% | 10.01% | 8.20 |

Source: Bloomberg, NCBA IB Research



Q3 2024 GDP Growth

Kenya's economy grew by **4.0%** in Q3 2024, marking a slowdown compared to the **6.0%** growth recorded in the same quarter of 2023. The decelerated growth was largely attributed to a general slowdown across most sectors of the economy. Notably, contractions in Construction, and Mining and Quarrying activities significantly constrained overall performance.

Despite these challenges, the economy was bolstered by positive contributions from sectors such as Agriculture, Forestry and Fishing, as well as the Financial Services sector, among others, which provided much-needed support to the growth trajectory.

Inflation

The annual headline inflation rate measured by the Consumer Price Index (CPI) rose marginally to **3.0%** in **December** from 2.8% in November 2024 largely on account of modest growth in fuel and food inflation.

| Statistic | Current | Previous | Change (bps) |
|-----------|---------|----------|--------------|
| Inflation | 3.00% | 2.80% | 20.0 |

Source: KNBS, NCBA IB Research

Interest Rates

MPC met on December 5th and decided to **lower** the Central Bank Rate (CBR) by 75bps to **11.25%.** The committee noted that overall inflation was expected to remain below the midpoint of the target range in the near term, supported by low fuel inflation, stable food inflation, and exchange rate stability.

| Statistic | Current | Previous | Change (bps) |
|-----------|---------|----------|--------------|
| CBR | 11.25% | 12.00% | (75.0) |

Source: CBK, NCBA IB Research

Liquidity conditions

Liquidity conditions in the interbank space **tightened**. Indicatively, the overnight average interbank rate increased marginally by 0.04% week on week to close at **11.31%**.

The demand for funds decreased, with daily traded volumes averaging **KES 29.92Bn** from KES 34.58Bn observed in the previous week.

| Statistic | Current | Previous | Change |
|---------------------------------|---------|----------|----------|
| Average Interbank Rate | 11.31% | 11.27% | 0.04% |
| Average Interbank volume KES Bn | 29.92 | 34.58 | (13.48%) |

Source: CBK, NCBA IB Research



Currency

On the FX front, the shilling depreciated against the greenback, closing at 129.57.

Foreign exchange reserves dropped by **0.60%** week on week to close at **US 9.14Bn**, the reserves represent **4.7 months** of import cover which meets the CBK's statutory requirement of at least 4 months of import cover.

The US Dollar Index (DXY) declined to close at 109.40 from 109.65 in the previous week.

The DXY indicates the general international value of the USD. The DXY does this by averaging the exchange rates between the US Dollar and major world currencies.

| Currency | Week 03 | Week 02 | W/W change (%) |
|----------------|----------|----------|----------------|
| US Dollar | 129.57 | 129.29 | 0.22% |
| STG Pound | 158.32 | 161.96 | (2.25%) |
| Euro | 133.34 | 134.60 | (0.94%) |
| Forex reserves | 9,143.00 | 9,198.00 | (0.60%) |

Source: CBK, NCBA IB Research

Kenya Government Debt Maturities Schedule – January 2025:

The government has total domestic debt maturities of **KES 127.70Bn** in the month of January 2025 compared to **KES 207.71Bn** in December 2024. We expect robust government activity in the local market.

| Coupon payments | | | | | | |
|-----------------|-----------------------------|---------------|-------------------------------|-------------------------|---------------------------|--|
| Issue No. | Next Coupon Payment Date | Maturity date | Outstanding Amount KES 'Mn | Fixed Coupon Rate | Coupon payment KES 'Mn | |
| FXD1/2024/003 | 13-Jan-25 | 11-Jan-27 | 91,555.15 | 18.39% | 8,416.39 | |
| FXD1/2023/005 | 13-Jan-25 | 10-Jul-28 | 144,534.30 | 16.84% | 12,172.68 | |
| FXD1/2017/010 | 20-Jan-25 | 19-Jul-27 | 65,974.90 | 12.97% | 4,277.15 | |
| FXD1/2019/015 | 20-Jan-25 | 9-Jan-34 | 79,096.85 | 12.86% | 5,084.74 | |
| FXD3/2019/015 | 20-Jan-25 | 10-Jul-34 | 53,919.80 | 12.34% | 3,326.85 | |
| FXD2/2018/020 | 20-Jan-25 | 5-Jul-38 | 89,198.60 | 13.20% | 5,887.11 | |
| IFB1/2018/015 | 20-Jan-25 | 10-Jan-33 | 41,169.47 | 12.50% | 2,573.09 | |
| IFB1/2021/016 | 20-Jan-25 | 5-Jan-37 | 80,958.35 | 12.26% | 4,961.53 | |
| Total | | | | | 46,699.55 | |



| Treasury Bills | | | | |
|------------------|----------------|--|--|--|
| Payment Date | Amount KES 'Mn | | | |
| January 6, 2025 | 23,169.20 | | | |
| January 13, 2025 | 17,562.72 | | | |
| January 20, 2025 | 16,646.95 | | | |
| January 27, 2025 | 23,625.79 | | | |
| Total | 81,004.66 | | | |

Source: CBK, NCBA IB Research

Fiscal Tracker-December 2024

For the sixth month of FY'2024/2025, total revenue collected as reported by the National Treasury stood at **KES 1,734Bn** which represents an **41.22%** achievement against the full year target of KES 4,207.91Bn.

Net domestic borrowing stood at KES **477.17Bn** reflecting a performance rate of **48.78%.** The performance in domestic borrowing comes as the government is trying to manage the interest rate and normalize the yield curve by issuing medium to long term bonds.

The total expenditure amounted to **KES 1,714Bn** reflecting a performance rate of **40.73%**. The government's equitable share allocation to counties was at KES **33.59Bn**.

| December 2024 | | | | | | |
|------------------------------|--------------|----------|----------|-----------------------|--------------------------|--|
| | 24/25 Budget | Nov-24 | Dec-24 | Novembe r receipts | Performance FY Budget | |
| INCOME(KES Bn) | | | | | | |
| Tax Revenue | 2,475.06 | 857.00 | 1,074.06 | 217.06 | 43.40% | |
| Non-Tax Revenue | 156.35 | 82.78 | 86.11 | 3.33 | 55.07% | |
| Net Domestic Borrowing | 978.30 | 359.10 | 477.17 | 118.07 | 48.78% | |
| External Loans and Grants | 593.50 | 90.26 | 92.78 | 2.52 | 15.63% | |
| Other Domestic Financing | 4.69 | 4.44 | 4.44 | - | 94.79% | |
| Total Revenue | 4,207.91 | 1,393.59 | 1,734.57 | 340.98 | 41.22% | |

| EXPENDITURE (KES Bn) | | | | | |
|----------------------|----------|----------|----------|--------|--------|
| Recurrent | 1,307.94 | 518.36 | 654.54 | 136.18 | 50.04% |
| Consolidated Fund | 2,137.84 | 602.26 | 738.09 | 135.83 | 34.53% |
| Services | | | | | |
| Development | 351.29 | 105.56 | 129.82 | 24.26 | 36.96% |
| County Government | 410.83 | 158.02 | 191.62 | 33.59 | 46.64% |
| Total Expenditure | 4,207.91 | 1,384.20 | 1,714.07 | 329.87 | 40.73% |

Source: National Treasury, NCBA IB Research



DISCLAIMER AND DISCLOSURES

1. General Disclaimer

This research report (Report) has been prepared by NCBA Investment Bank (NCBA-IB) and contains detailed industry analyses, statistics and forecasts exclusively for informational purposes and is intended solely for the use of NCBA-IB clients and may not be distributed, published, or reproduced, in whole or in part, nor may its contents be disclosed to any other party without the express written consent of NCBA-IB. While this Report contains analyses and insights aimed at assisting customers in making investment decisions regarding various securities, it does not constitute an offer, solicitation, or recommendation to buy or sell any securities, and it is not intended to provide the basis for any evaluation of the securities discussed herein. NCBA-IB expressly disclaims any responsibility for errors and omissions in this Report. The Information set forth in this Report has been obtained from sources believed reliable and developed through the application of independent judgement, but NCBA-IB does not warrant its completeness or accuracy. Opinions expressed in this Report are current viewpoints as of the date of issue and are subject to change without notice. Furthermore, NCBA-IB is under no obligation to update or keep the information current. While every effort has been made to ensure the accuracy and completeness of the information provided, no representation or warranty, express or implied, is made as to the accuracy or completeness of the information contained herein, and nothing contained herein is, or shall be relied upon as, a promise or representation as to the future performance of any securities or financial product and market conditions which may change and this might materially impact the accuracy and validity of such analysis.

2. Use of Information

The information presented in this Report is intended solely for informational purposes and is not a comprehensive treatment of the topic at hand. NCBA-IB makes every effort to use reliable, comprehensive information, but we do not represent that the information is accurate or complete. NCBA-IB is not responsible for errors or omissions nor for results obtained from the use of this information. All information is provided "as is", without warranty of any kind, express or implied.

3. No Guarantees on Performance

NCBA-IB, its affiliates, employees, or any associated entities provide no guarantee, warranty, or representation regarding the potential performance or expected outcomes of any investment or financial transaction referenced within this document. Investment values can fluctuate, and the past performance of a security, industry, sector, market, financial product, trading strategy, or individual investment does not guarantee future results or returns.

4. Independent Decision Making

Recipients of this Report are strongly advised to make investment decisions based on their own investment objectives, careful consideration of their financial situation, operational capacity, and the availability of resources. It is recommended that all clients conduct thorough due diligence and, where appropriate, consult independent financial, legal, tax, or other professional advisors to assess the suitability of any potential investment.

5. Limitation of Liability

The Bank, its affiliates, and their respective officers, directors, employees, or agents accepts no liability whatsoever for any direct or consequential loss or damage arising from the use of this Report or the information contained herein. Past performance is not necessarily indicative of future results, and NCBA-IB does not undertake that the recipient of this report will obtain profits or avoid incurring losses. This Report does not constitute a personal recommendation or take into account the particular investment objectives, financial situations, or needs of individual clients. Clients should consider whether any advice or recommendation in these reports is suitable for their particular circumstances and, if necessary, seek professional advice, including tax advice.



6. Authority to Enter Contracts

Please be advised that legally binding obligations on behalf of NCBA-IB can only be established through formal written agreements, duly signed by authorized representatives of NCBA-IB. No electronic communications or implied agreements through informal communications shall be considered binding under any circumstances.

7. Disclosure Statement

NCBA-IB may, from time to time, participate or invest in transactions with the companies mentioned herein, perform services for or solicit business from company(s) mentioned, and/or have a position or effect transactions in the securities or options thereof. Members of NCBA-IB, its principals or affiliates, may have a financial interest in securities of the companies mentioned in this report.

8. Conflicts of Interest

NCBA-IB may engage in transactions in a manner that is inconsistent with the recommendations made in this Report, and it may have commercial relationships with entities mentioned in this Report. NCBA-IB may have provided advice or investment services relating to the investments concerned or a related investment to any company mentioned in this Report prior to its publication. Further, NCBA-IB may receive compensation for these services and acts as a market maker or liquidity provider in the securities that are the subject of this report. NCBA-IB does not prepare research on entities within its corporate group ("the NCBA Group") or other entities where a real or perceived conflict of interest may exist.

9. Confidentiality

This Report is confidential and is intended only for the person or entity to which it is addressed. It may contain confidential, proprietary, or legally privileged information. No confidentiality or privilege is waived or lost by any misdelivery or transmission errors. If you are not the intended recipient, please immediately delete it and all copies of it from your system, destroy any hard copies of it, and notify the sender. You must not, directly or indirectly, use, disclose, distribute, print, or copy any part of this report if you are not the intended recipient.

10. Intellectual Property Rights

All content, data, analyses, graphics, and logos provided in this Report are the exclusive property of NCBA-IB and/or its affiliates, unless otherwise noted, and cannot be copied, distributed, transmitted, displayed, published, or broadcast without the prior written permission of NCBA-IB.

11. Regulatory Compliance

This Report is also subject to regulatory restrictions and obligations that may affect its use. NCBA-IB produces research reports which adhere to regulatory standards. This document may not be distributed in any jurisdiction where its distribution may be restricted by law, and persons into whose possession this document comes should inform themselves about, and observe, any such restrictions.

12. Use and Distribution

These materials are intended only for clients of NCBA-IB, and may not be reproduced, redistributed, or copied in whole or in part for any purpose without the express written consent of NCBA-IB

Follow the NCBA Investment Bank channel on WhatsApp